An Introduction to Inertial Confinement Fusion (ICF)


2018 SULI Introductory Course on Plasma Physics

Dr. Tammy Ma X-Ray Analysis Group Lead, ICF Program National Ignition Facility Lawrence Livermore National Laboratory

June 14, 2018



LLNL-PRES-752840 This work was performed under the auspices of the U.S. Department of Energy by Lawrence Livermore National Laboratory under contract DE-AC52-07NA27344. Lawrence Livermore National Security, LLC



Could we build a miniature sun on earth?

...to provide significant carbonfree energy for humankind

Outline

Fusion Basics

Inertial Confinement Fusion (ICF) Principles

ICF Facilities

- The OMEGA Laser Facility
- The Z Pulsed Power Machine
- The National Ignition Facility (NIF)

Status of NIF Indirect-Drive ICF Experiments



Outline

Fusion Basics

Inertial Confinement Fusion (ICF) Principles

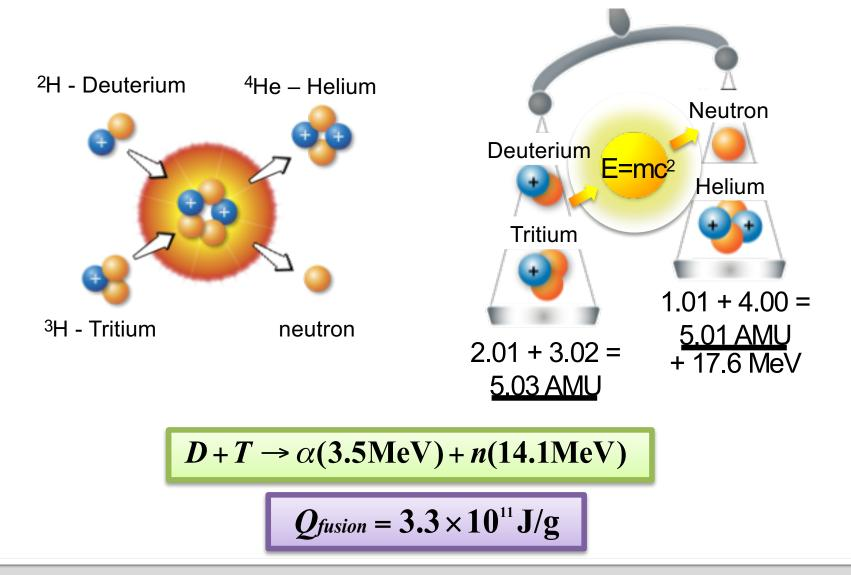
ICF Facilities

- The OMEGA Laser Facility
- The Z Pulsed Power Machine
- The National Ignition Facility (NIF)

Status of NIF Indirect-Drive ICF Experiments



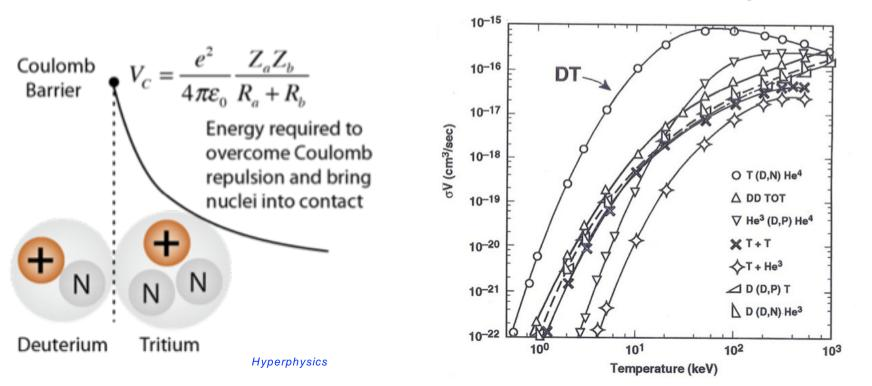
Fusion combines light nuclei into a heavier nucleus and releases huge amounts of energy







The Coulomb barrier makes high temperatures necessary for DT thermonuclear fusion



Fusion Rate vs. Temperature

Atzeni and Meyer-Ter-Vehn The Physics of Inertial Fusion

 $Yield = n_i \times n_j \times \langle \sigma v \rangle \times Volume \times time$

The plasma also needs to be at high enough density and confined for a long enough time...



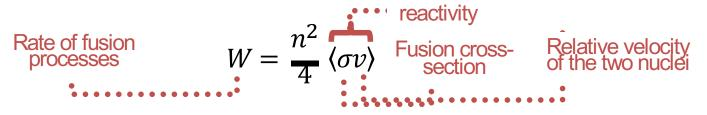
Assuming the plasma consists of deuterons and tritons of density n/2 each, the rate of fusion processes (*W*) in such a hot dense plasma state is:

$$W = \frac{n^2}{4} \left< \sigma v \right>$$





Assuming the plasma consists of deuterons and tritons of density n/2 each, the rate of fusion processes (*W*) in such a hot dense plasma state is:







Assuming the plasma consists of deuterons and tritons of density n/2 each, the rate of fusion processes (*W*) in such a hot dense plasma state is:

Rate of fusion processes
$$W = \frac{n^2}{4} \langle \sigma v \rangle$$
 Fusion cross-
section of the two nuclei

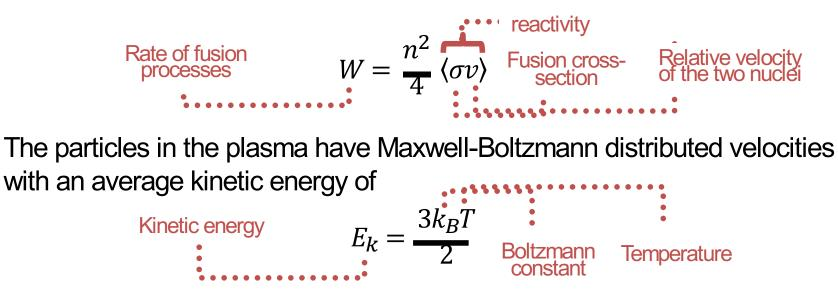
The particles in the plasma have Maxwell-Boltzmann distributed velocities with an average kinetic energy of

$$E_k = \frac{3k_BT}{2}$$





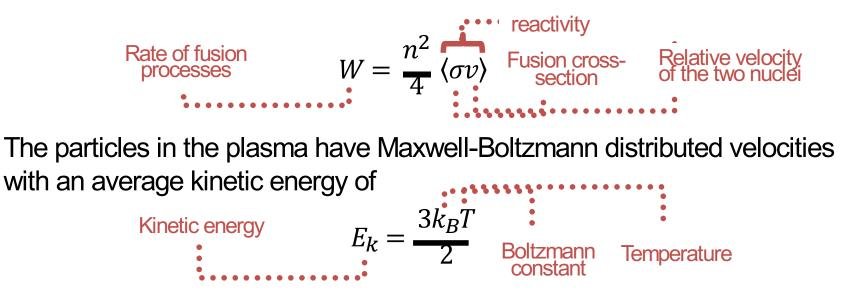
Assuming the plasma consists of deuterons and tritons of density n/2 each, the rate of fusion processes (*W*) in such a hot dense plasma state is:







Assuming the plasma consists of deuterons and tritons of density n/2 each, the rate of fusion processes (*W*) in such a hot dense plasma state is:

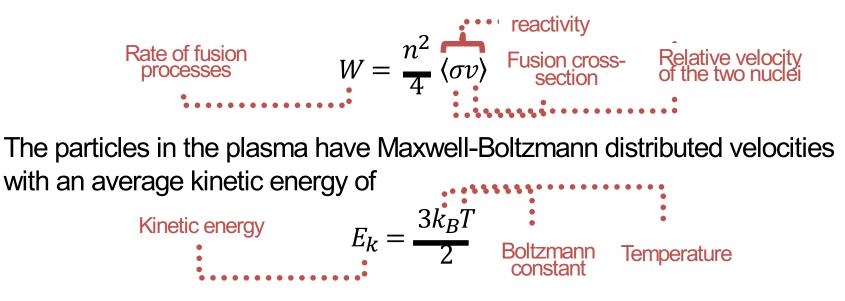


The energy produced per unit time (t) depends on the kinetic energy (Q) of the reaction products and the rate of the fusion processes (W) and is given by

$$E = W\tau Q = \frac{n^2}{4} \langle \sigma \nu \rangle \tau Q$$



Assuming the plasma consists of deuterons and tritons of density n/2 each, the rate of fusion processes (*W*) in such a hot dense plasma state is:



The energy produced per unit time (t) depends on the kinetic energy (Q) of the reaction products and the rate of the fusion processes (W) and is given by

Energy produced $E = W\tau Q = \frac{n^2}{4} \langle \sigma v \rangle \tau Q$ Confinement time time time time time = 17.6 MeV



The ultimate aim in ICF is to produce energy, so the energy obtained from the fusion process has to be greater than the energy to heat the plasma to such temperatures

$$3nk_BT < \frac{n^2}{4} \langle \sigma v \rangle \tau Q$$

$$n\tau > \frac{12k_BT}{\langle \sigma v \rangle Q}$$
 Lawson criterion





The ultimate aim in ICF is to produce energy, so the energy obtained from the fusion process has to be greater than the energy to heat the plasma to such temperatures

$$3nk_BT < \frac{n^2}{4} \langle \sigma v \rangle \tau Q$$

 $n\tau > \frac{12k_BT}{\langle \sigma v \rangle O}$ Lawson criterion

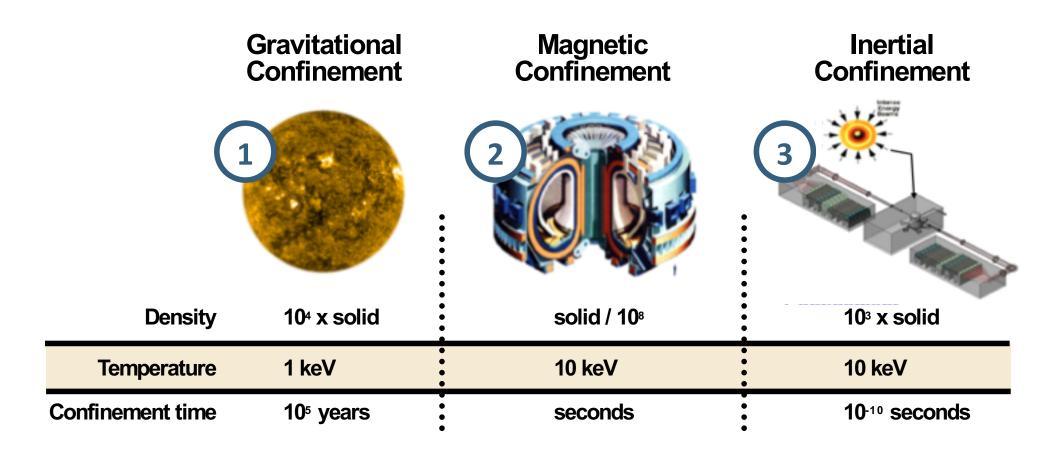
In addition to the problem of confinement, the fusion particles have to have enough kinetic energy for a sufficient number of fusion reactions to take place. For DT fuel this implies a temperature of approximately 5 keV.

So in the case of a DT reaction with Q=17.6 MeV and an operating temperature of a reactor of ~5-10 keV, the Lawson criterion becomes

 $n\tau \simeq 10^{14} - 10^{15} \text{ s/cm}^3$



There are at least three ways to achieve nuclear fusion







Outline

Fusion Basics

Inertial Confinement Fusion (ICF) Principles

ICF Facilities

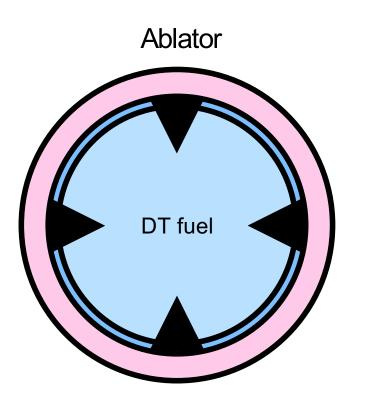
- The OMEGA Laser Facility
- The Z Pulsed Power Machine
- The National Ignition Facility (NIF)

Status of NIF Indirect-Drive ICF Experiments





ICF uses the inertia of the dense fuel itself to confine the plasma before it blows apart under its own pressure



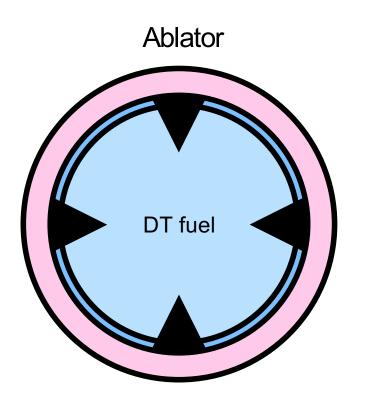
The confinement time (τ) can be expressed in terms of the sound speed c_s :

$$\langle \tau \rangle \simeq \frac{1}{M} \int_0^R \rho \frac{R-r}{c_s} 4\pi r^2 dr$$

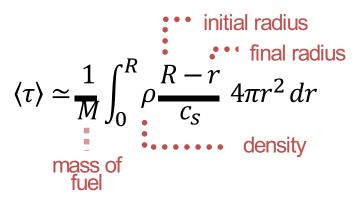




ICF uses the inertia of the dense fuel itself to confine the plasma before it blows apart under its own pressure

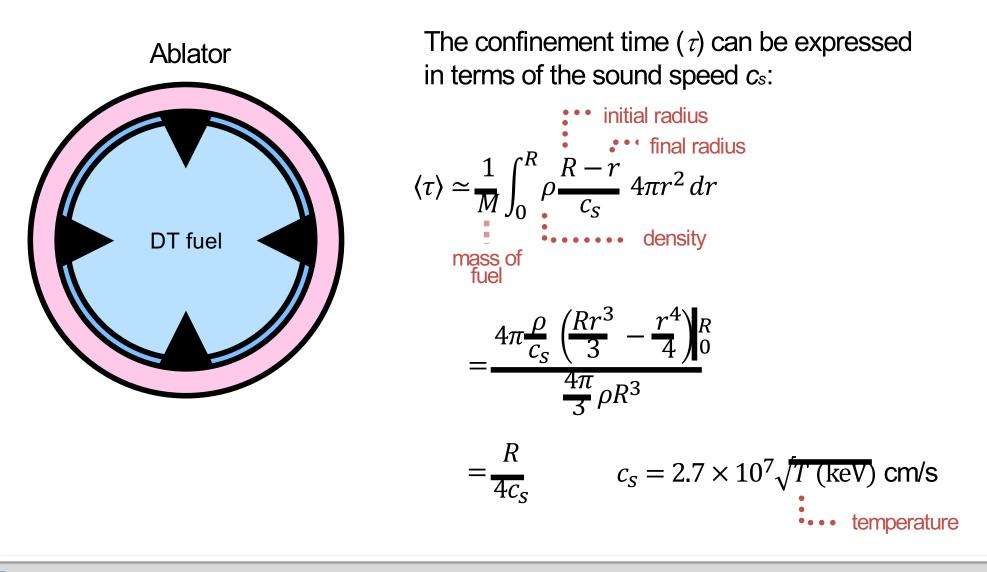


The confinement time (τ) can be expressed in terms of the sound speed c_s :





ICF uses the inertia of the dense fuel itself to confine the plasma before it blows apart under its own pressure





Areal density, or $\rho R,$ is a key performance parameter in ICF

The number density *n* is related to the fuel density by $n = \rho/m$, so the confinement parameter $n\tau$ can now be expressed as:

$$n\tau \simeq \frac{nR}{4c_s} = \frac{\rho R}{4Mc_s}$$

Areal density (ρ R) is defined as the lineaveraged density: $\rho R = \int_0^R \rho \, dr$

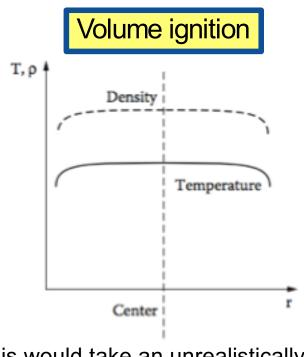
Efficient burn requires $n\tau$ to be well above the Lawson criterion. Using $n\tau \sim 2x10^{15}$ s/cm³ leads to a first rough estimate of

$$\rho R \simeq 3 \text{ g/cm}^2$$





In the early days of fusion research, we thought the whole fuel should be compressed to fusion conditions at the end of the compression phase



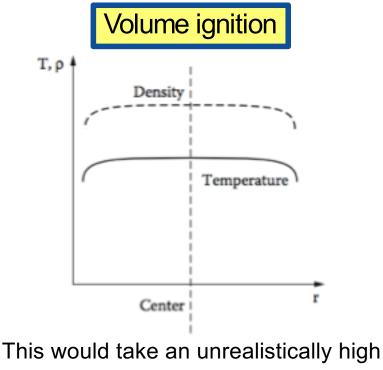
This would take an unrealistically high driver energy!



NIS 21

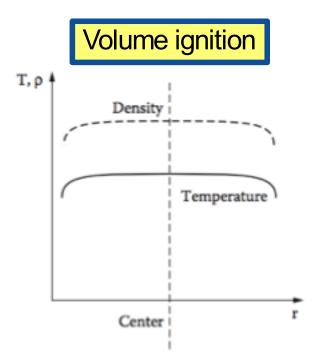
In the early days of fusion research, we thought the whole fuel should be compressed to fusion conditions at the end of the compression phase It turns out, that

- (1) It takes more energy to heat fuel than to compress it, and
- (2) The compression of hot material is more energy-consuming than for cold material





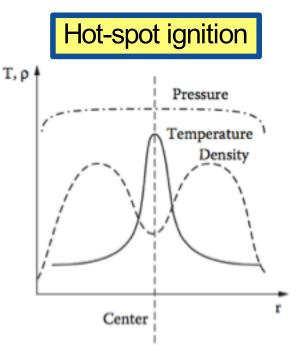
In the early days of fusion research, we thought the whole fuel should be compressed to fusion conditions at the end of the compression phase



This would take an unrealistically high driver energy!

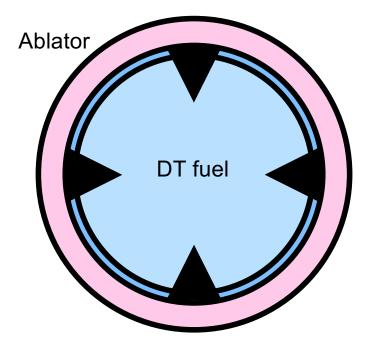
It turns out, that

- (1) It takes more energy to heat fuel than to compress it, and
- (2) The compression of hot material is more energy-consuming than for cold material



Pfalzner, An Introduction to Inertial Confinement Fusion

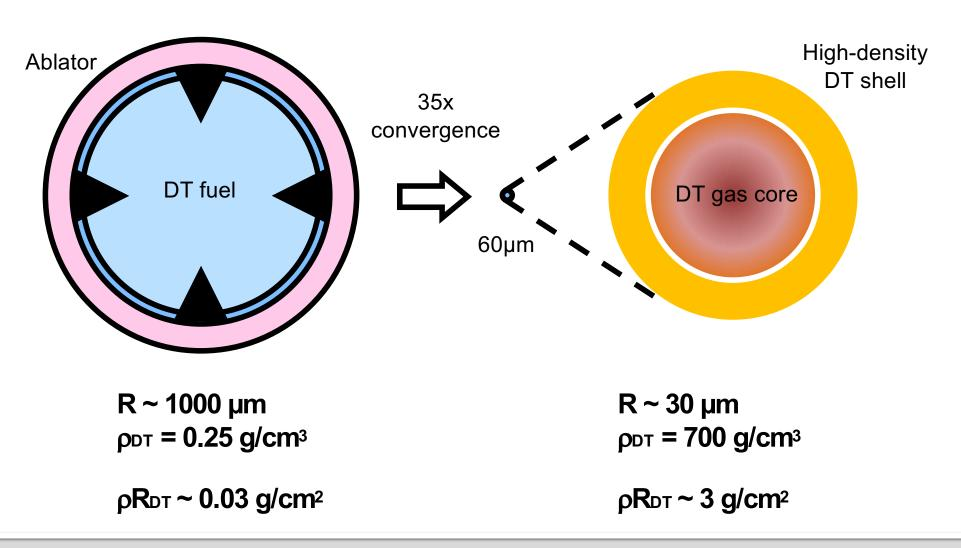




R ~ 1000 μm ρ_{DT} = 0.25 g/cm³

 $\rho R_{\text{DT}} \sim 0.03 \text{ g/cm}^2$








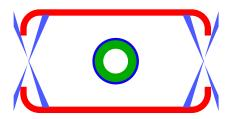
There are two different laser-drive schemes

Direct Drive



Laser directly irradiates fuel capsule

Indirect Drive




Laser produces x-rays inside a hohlraum, or cavity, which irradiate the fuel capsule





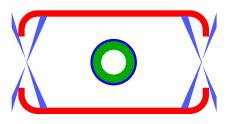
There are two different laser-drive schemes

Direct Drive



- ~8% efficiency
- Reduced laser-plasma interaction effects

Indirect Drive




- ~4% efficiency
- Relaxed beam uniformity
- Reduced hydrodynamic instability





There are two different laser-drive schemes

Direct Drive



- ~8% efficiency
- Reduced laser-plasma interaction effects



Thermonuclear burn spreads, yielding many times the input energy



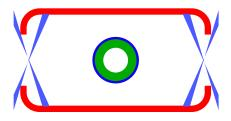
Fuel core

reaches 20x density of lead,

ignites at 100,000,000° C

0

Indirect Drive



- ~4% efficiency
- Relaxed beam uniformity
- Reduced hydrodynamic instability

Image taken from "Matter at High-Energy Densities," Univ of Rochester, Laboratory for Laser Energetics



The most efficient compression is spherical

Must exploit R³ compression with spheres – R² or R¹ scaling with cylindrical or planar compression is not adequate

$$M = \frac{4\pi}{3} \rho_{init} R_{init}^3 = \frac{4\pi}{3} \rho_{final} R_{final}^3 \rightarrow \frac{\rho_{final}}{\rho_{init}} = \left(\frac{R_{init}}{R_{final}}\right)^3$$

In practice, a hollow shell has more surface area and is easier to push with a given pressure the a solid sphere of the same mass

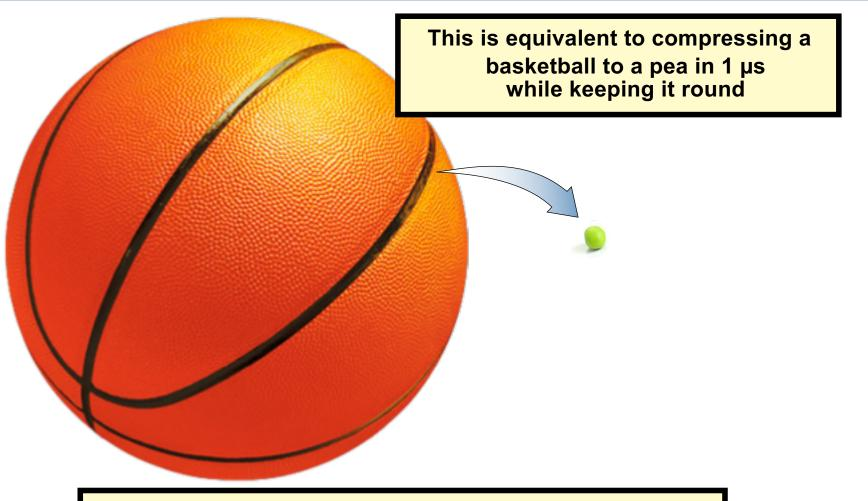
Goal: Convert shell kinetic energy to compression energy to thermal energy

ρ, **R**

 $\frac{1}{7}Mv_{imp}^2 \rightarrow E_{comp} \rightarrow heat$



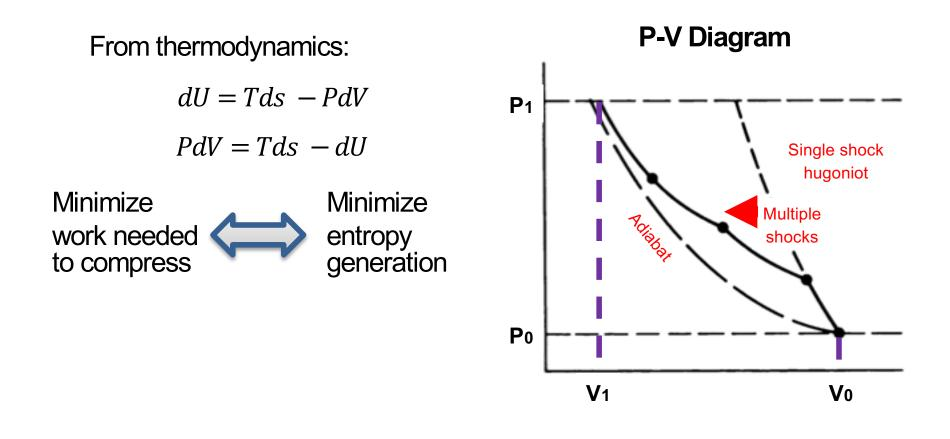
The capsule must be compressed 35x in radius, or 40,000x in volume



Keeping the implosion round requires a highly spherical drive and extremely smooth capsules

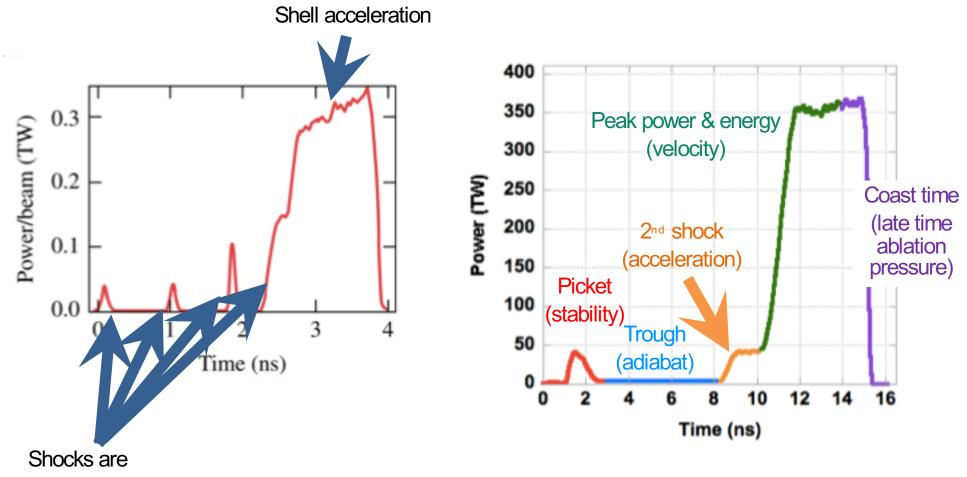


The most efficient compression is isentropic





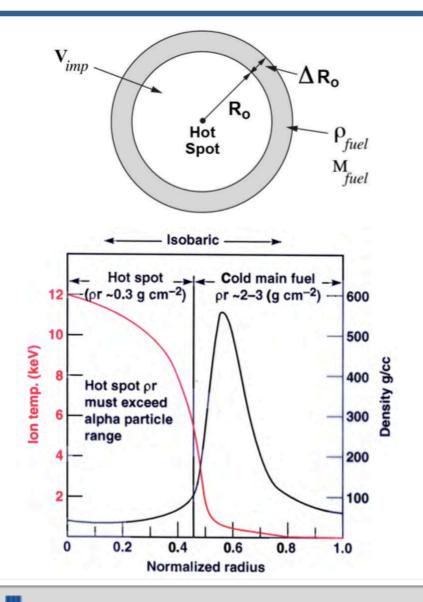
Shaped laser pulses are therefore used



launched into shell



The most efficient implosion is fast



Implosion velocity for Fermi degenerate case

$$KE = \frac{1}{2} M_{fuel} v_{imp}^2 \approx (ignition margin) \times E_{fuel} \approx 2E_{fuel}$$

$$\Rightarrow v_{imp} = \sqrt{\frac{4E_{fuel}}{M_{fuel}}} \approx 3.6 \times 10^7 \text{ cm/s}$$
Efuel determined by pressure equilibrium with hot spot

Ablation pressure to generate implosion velocity

$$KE = \frac{1}{2} M_{fuel} v_{imp}^2 = P_{abl} \Delta V$$

$$\Rightarrow P_{abl} \sim 100 \text{ Mbar}$$

 ΔV corresponds to $R_0 \rightarrow R_0/2$ (useful area for compression)



The most efficient implosion does not mix

Rayleigh-Taylor

 Low density attempts to push high density



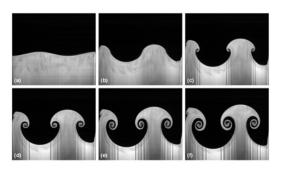
Evolution of RTI in two immiscible fluids



Rayleigh-Taylor "fingers" in Crab Nebula

Richtmyer-Meshkov

- Shock-driven vorticity



Evolution of Richtmyer-Meshkov at the interface of two fluids

Kelvin-Helmholtz

- Shear

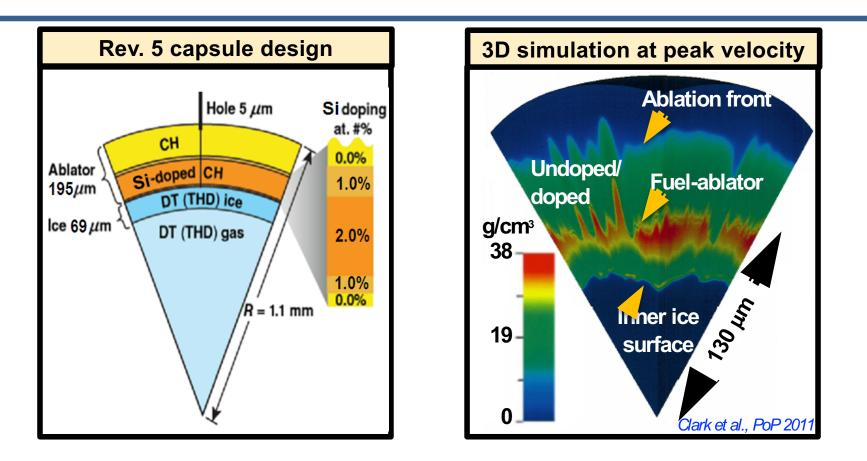


Kelvin-Helmholtz roll-up in clouds





Mix is caused by hydrodynamic instabilities that grow at various capsule interfaces

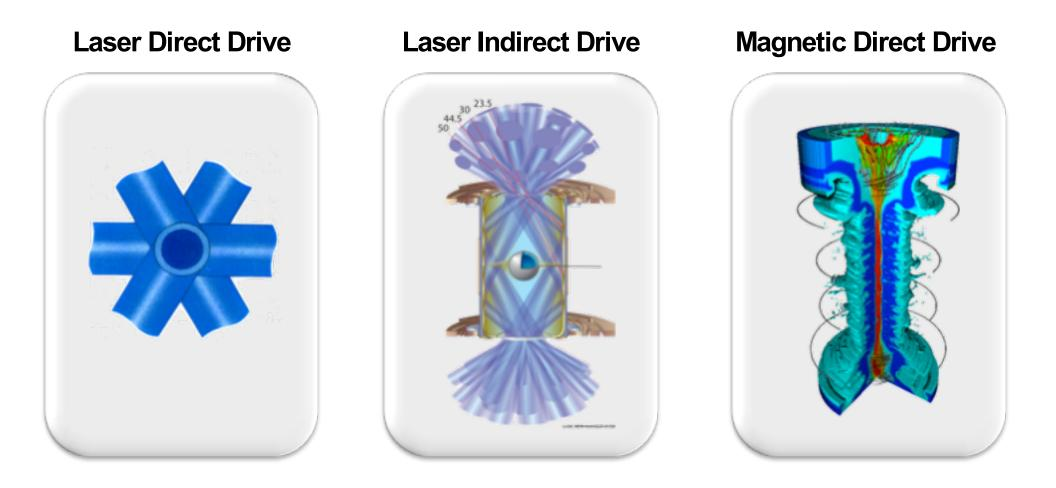


Mixing of ablator material into the hot spot due to the hydrodynamic instabilities can increase the radiative cooling and degrade capsule performance in ICF implosions





In addition to the two laser drives, there is a magnetic drive scheme, for a total of three primary approaches to ICF







Outline

Fusion Basics

Inertial Confinement Fusion (ICF) Principles

ICF Facilities


- The OMEGA Laser Facility
- The Z Pulsed Power Machine
- The National Ignition Facility (NIF)

Status of NIF Indirect-Drive ICF Experiments






The OMEGA laser facility at the University of Rochester, NY, uses the direct-drive approach

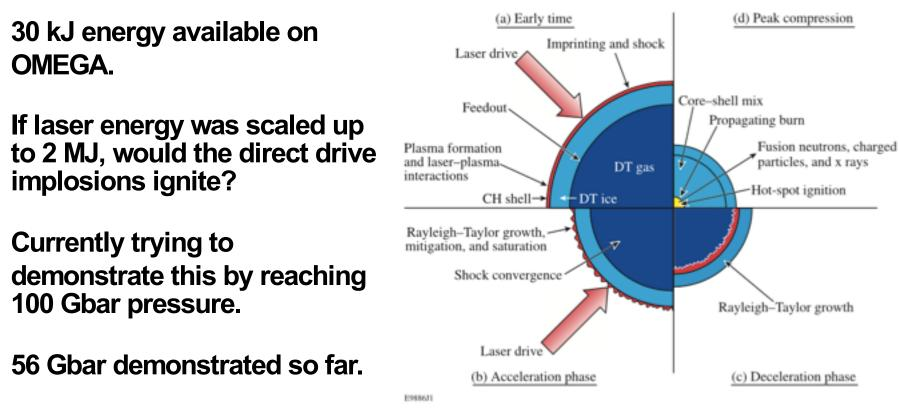


- 60 laser beams (351 nm)
- Up to ~30 kJ of laser energy
- Optimized for direct drive illumination





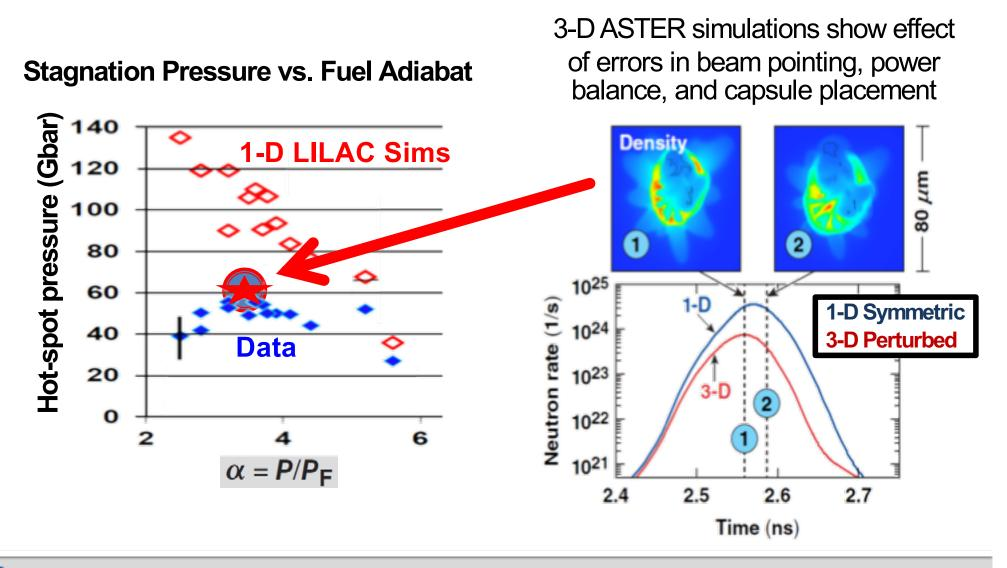
The goal of experiments at OMEGA is to demonstrate and understand the physics of laser direct drive



Craxton et al., PoP 2015



The 3D morphology of the direct drive implosion is one of the main challenges




wrence Livermore National Laboratory



Magnetic drive ICF is being pursued at the Z pulsed power facility at Sandia National Labs, NM

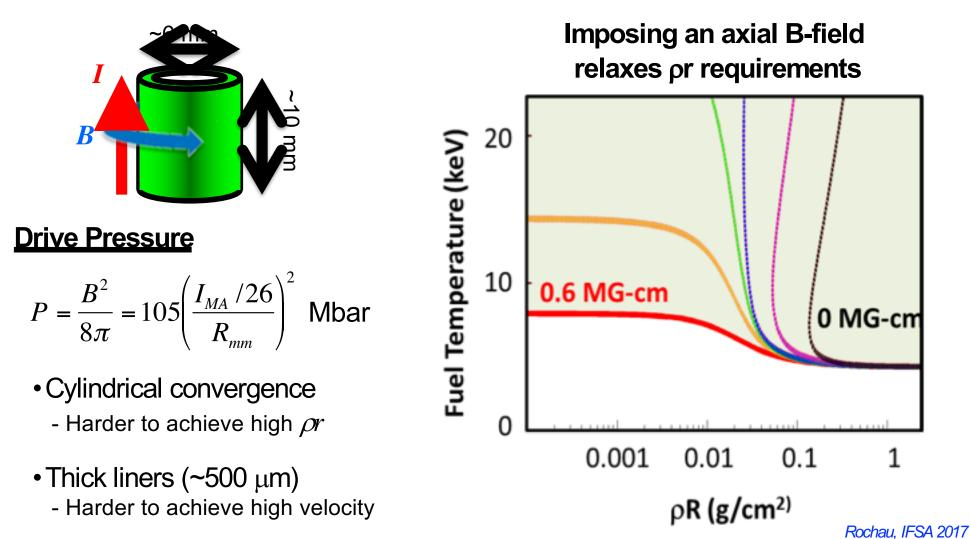


- 80 TW peak electrical power
- Up to ~1 MJ of electrical energy
- Optimized for magnetic drive





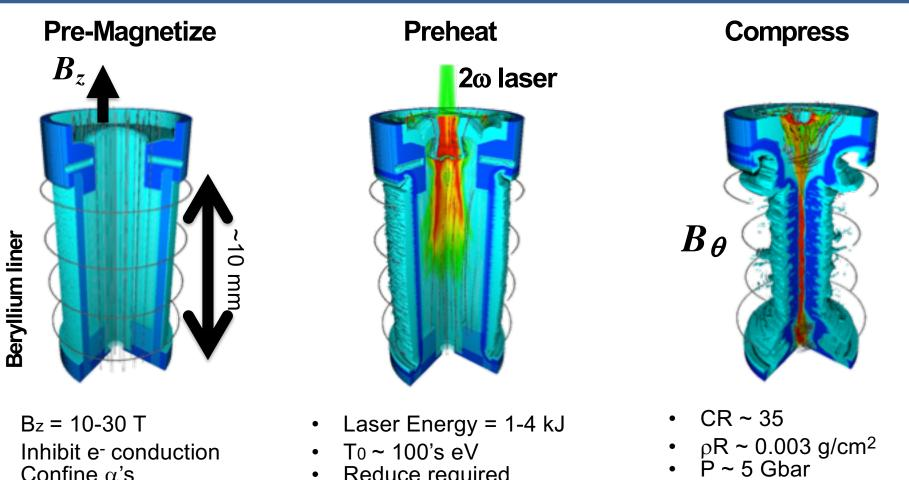
In magnetic drive ICF, an axial current creates a JxB force that is used to implode a gas-filled, premagnetized target



,



The US is studying a form of magnetic direct drive called Magnetized Liner Inertial Fusion (MagLIF)



Confine α 's

- **Reduce required** implosion velocity

- BR ~ 0.5 MG-cm

Goal: demonstrate ~100 kJ DT-equivalent fusion yield



The National Ignition Facility at Lawrence Livermore National Lab, CA is the world's largest, most energetic laser, which uses the indirect-drive approach

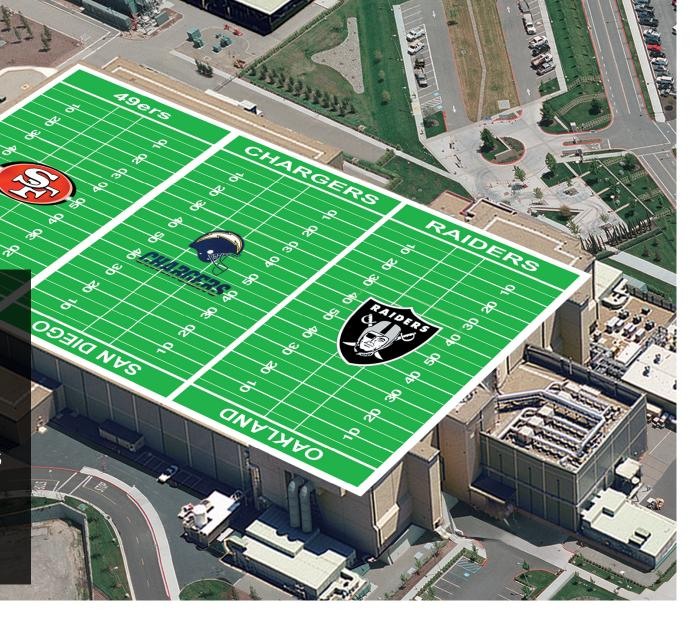
- 192 Beams
- Energy: 1.8 MJ

2700

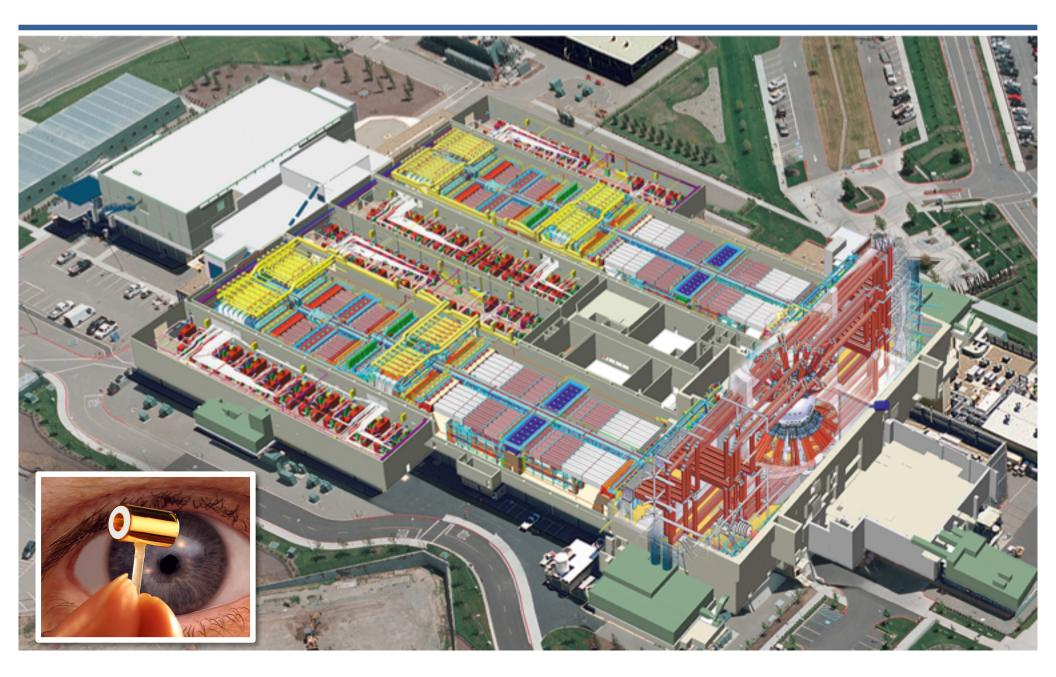
- Power: 500 TW
 (1,000x power of US electrical grid)
- Frequency tripled Nd glass

035151

- Wavelength: 351 nm
- Pulse length: ~25 ns




NIF concentrates the energy of 192 laser beams into a mm²







NIF in Star Trek: Into Darkness



Lawrence Livermore National Laboratory

Courtesy of Scott Chambliss, Paramount Pictures and Bad Robot Productions



Outline

Fusion Basics

Inertial Confinement Fusion (ICF) Principles

ICF Facilities

- The OMEGA Laser Facility
- The Z Pulsed Power Machine
- The National Ignition Facility (NIF)

Status of NIF Indirect-Drive ICF Experiments





The interaction of the laser with the hohlraum plasma is complex and highly dynamic






The interaction of the laser with the hohlraum plasma is complex and highly dynamic







The principal challenge with compressing a capsule by >30x convergence is controlling hydro-instabilities





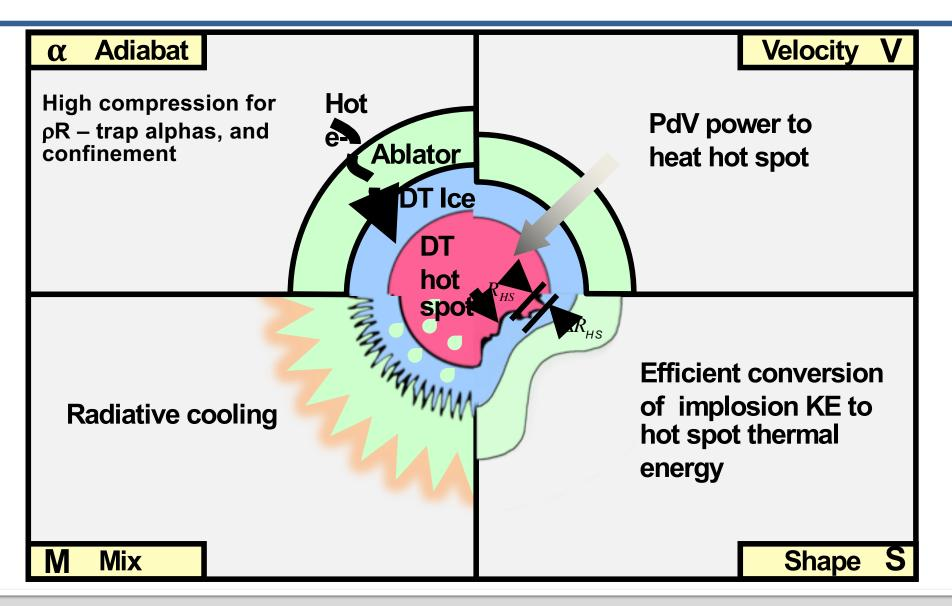


The principal challenge with compressing a capsule by >30x convergence is controlling hydro-instabilities



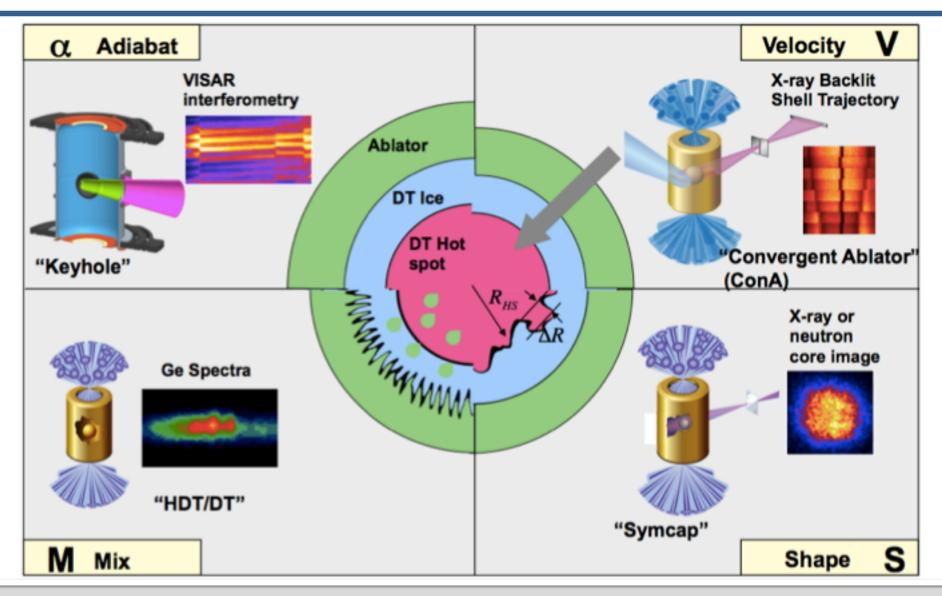


Ignition performance is optimized around four key variables

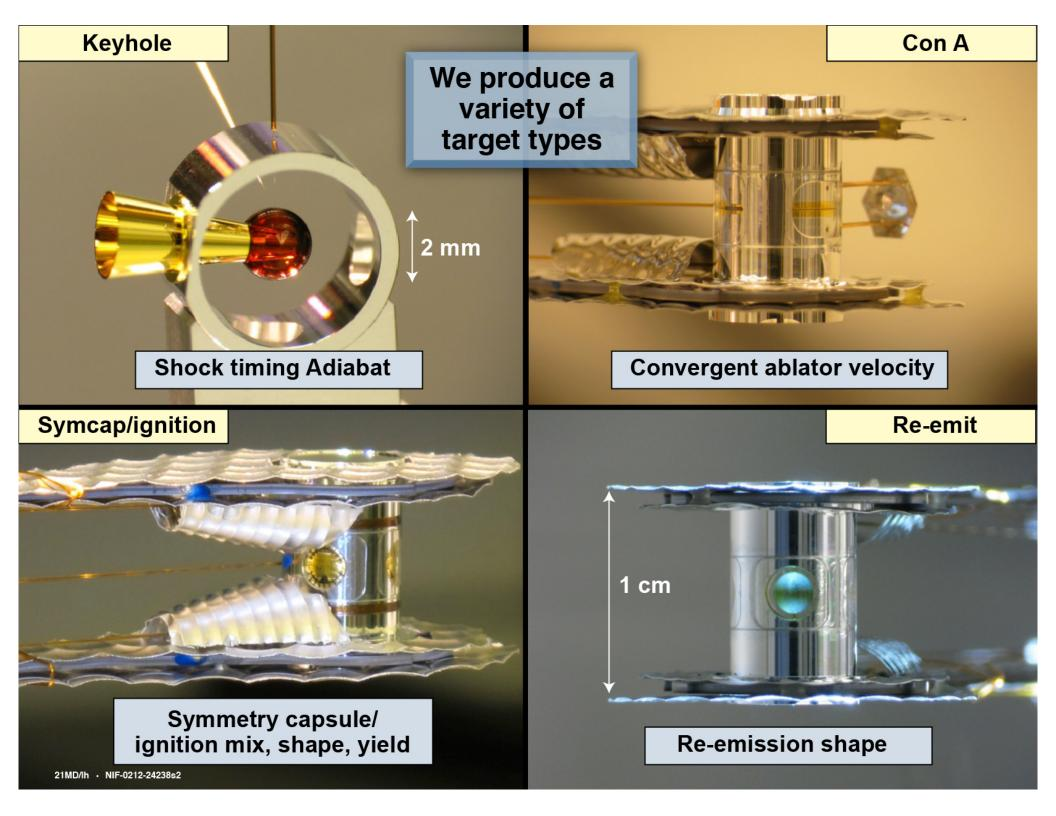




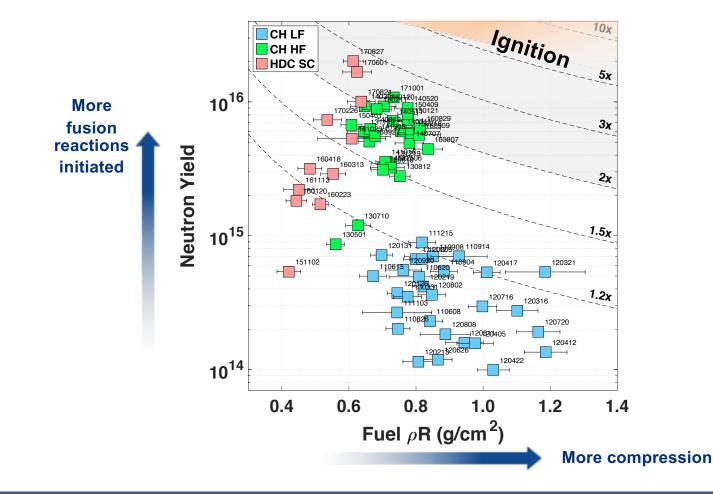
We use a variety of platforms to tune the capsule shape, adiabat, velocity, and mix







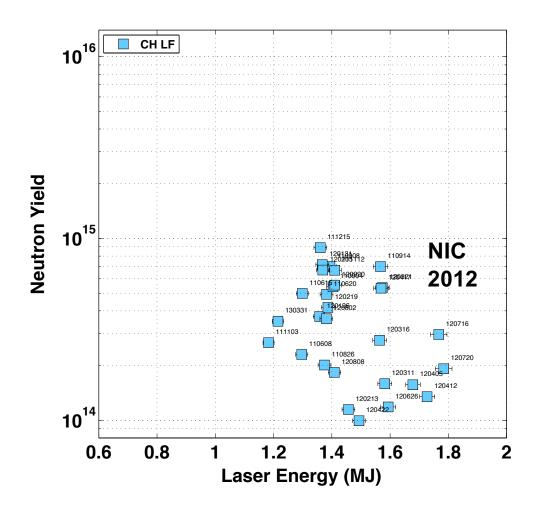
Current status: We recently demonstrated fusion yields > 1e16, and fuel gains > 2



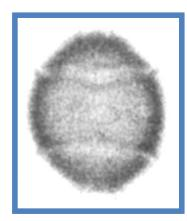
If no further improvement were possible, would need ~ 2x energy in the fuel to ignite: now we need to close the gap

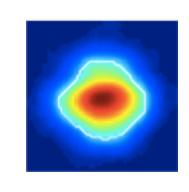


The NIF implosions in 2012 performed well below expectations



 Drive asymmetry and hydrodynamic instability were suspected, but the exact causes were unknown

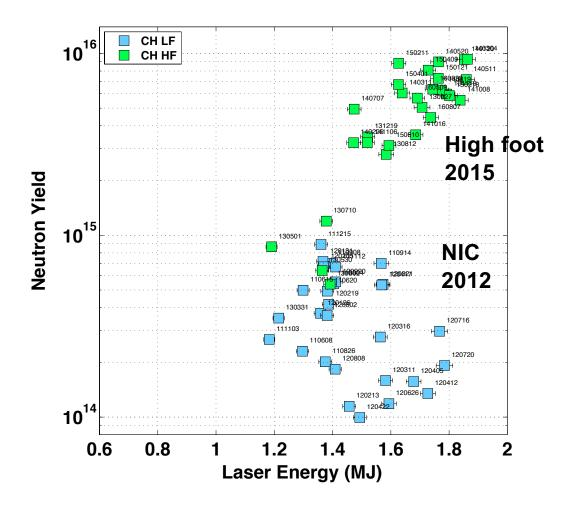




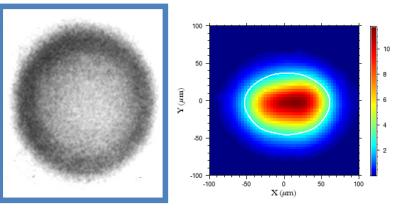
Low-foot α ~1.5



The lower convergence, more hydro stable high-foot implosions resulted in higher performance limit



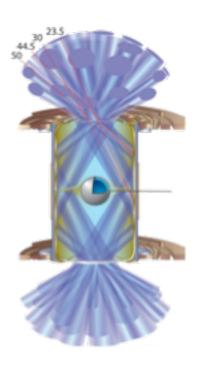
- The HF implosions showed reduced susceptibility to tent imprint
- However, symmetry swings remained



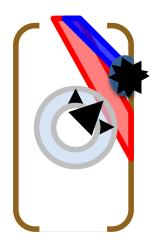
High-foot α ~2.5



We are also exploring ways of improving the coupling of laser energy into the hohlraum

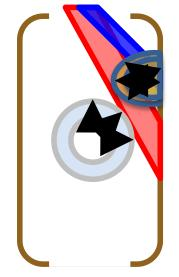


Smaller hohlraum with high density fill



- Increased drive
- Symmetry difficult to control
- LPI dominated
- Complicated physics, complicated symmetry

Larger hohlraum with low density fill

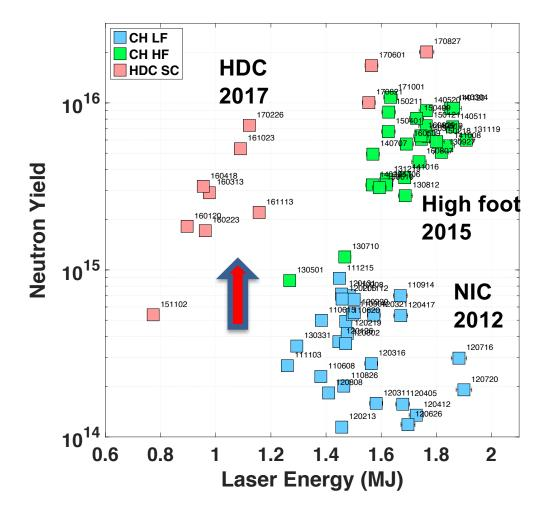


- Increased beam clearance
- More x-ray drive smoothing
- Low LPI, more efficient
- Much simpler physics and symmetry

Larger hohlraums with lower gas fill give us better symmetry control and lower laser-plasma interaction effects



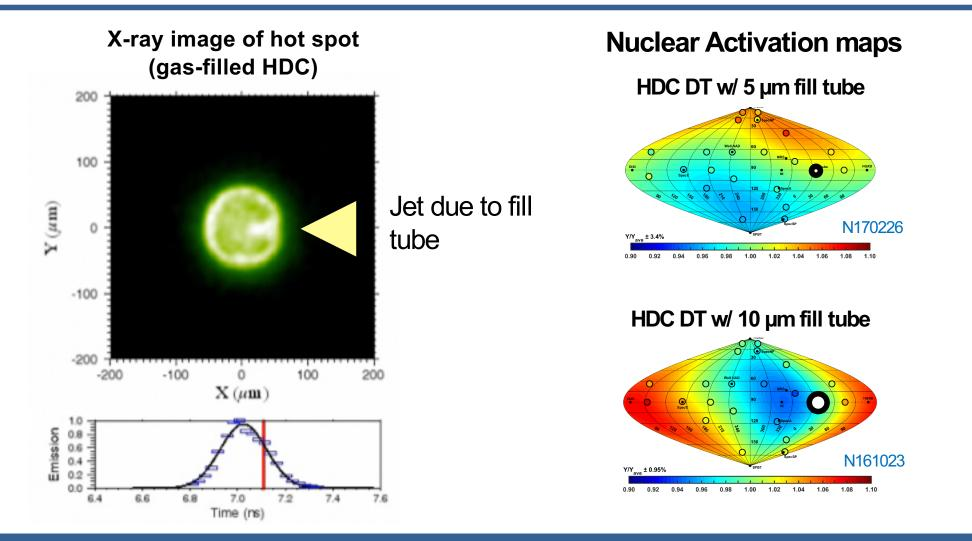
HDC implosions with low LPI have yields similar to high-foot, but using ~half the laser energy



- Lower density helium gas fill in the hohlraum largely eliminated laser plasma instabilities
- The highest performing HDC implosions are driven fairly symmetrically
- Additional benefit hohlraum also now more predictable
- Simulations in 2D including a model for the fill tube reproduce observed yield



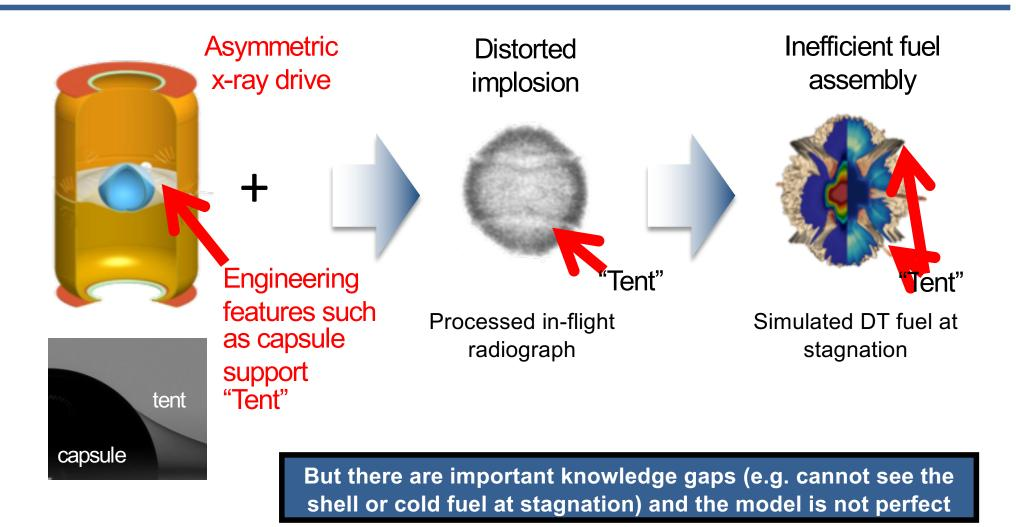
With improved symmetry, large-scale hydro features are becoming more evident



Simulations do not yet predict this a priori for HDC

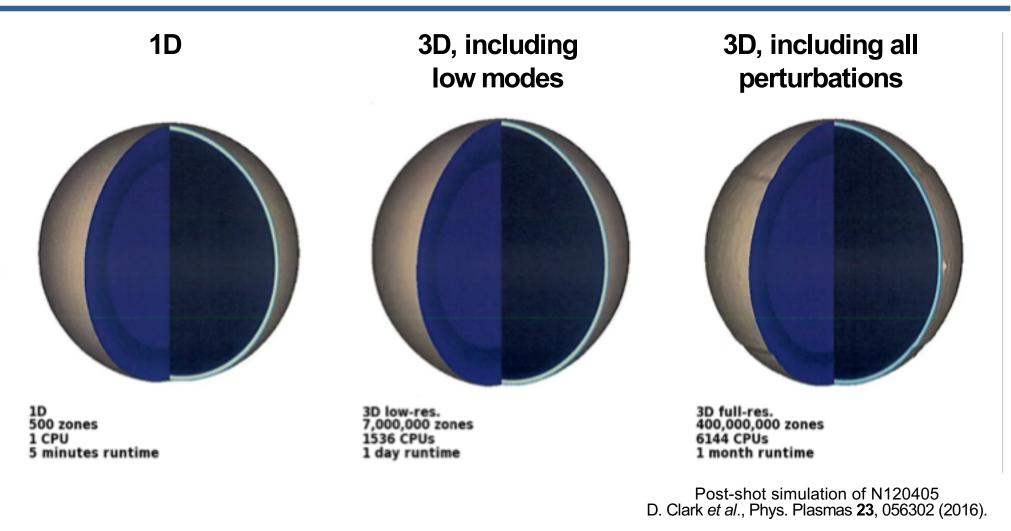


We currently know of two major factors preventing ignition – others may be found





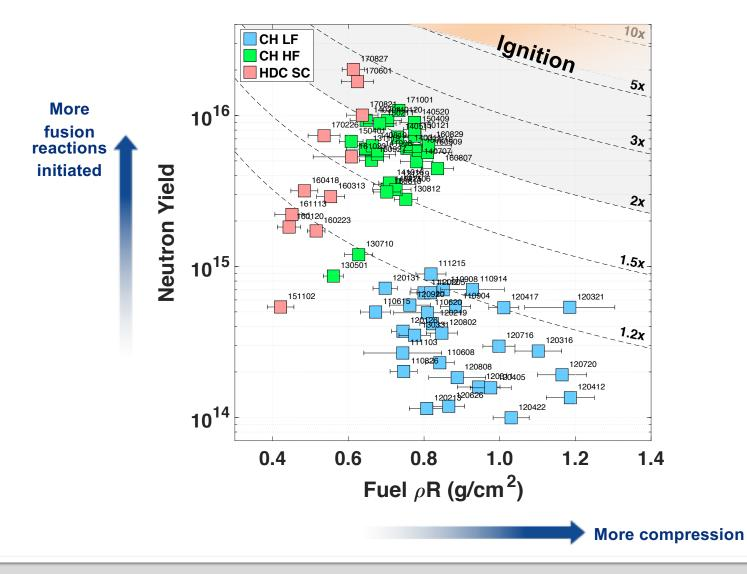
Tent and asymmetry are predicted to conspire to limit capsule performance – relative contribution depends on design



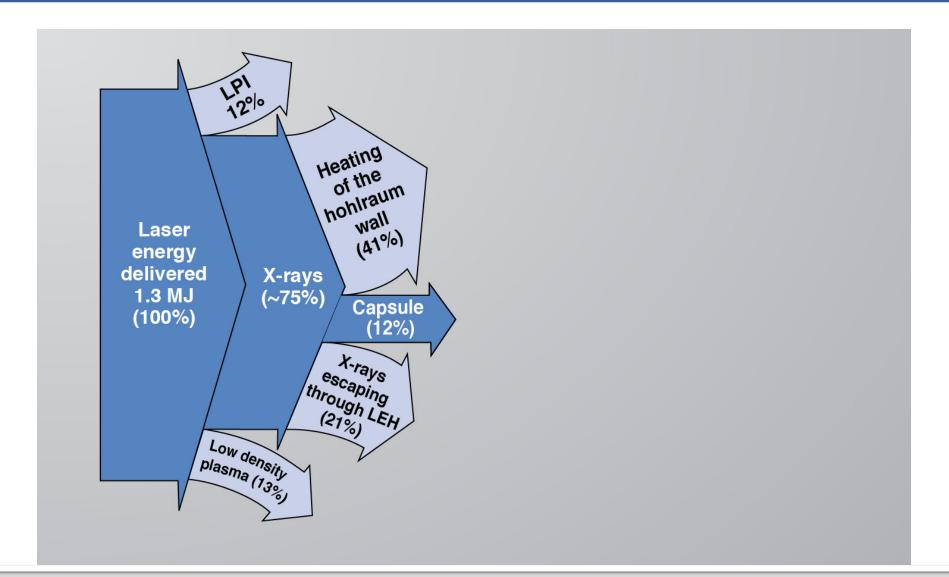
We must rely on simulations to unravel the complex physics of our experiments



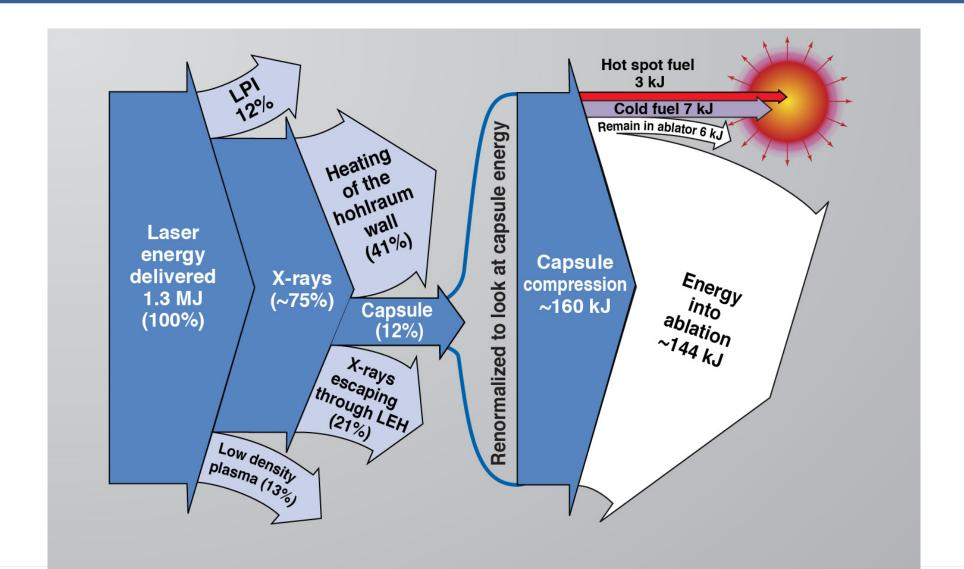
Simultaneously achieving high compression and high neutron yield is very challenging



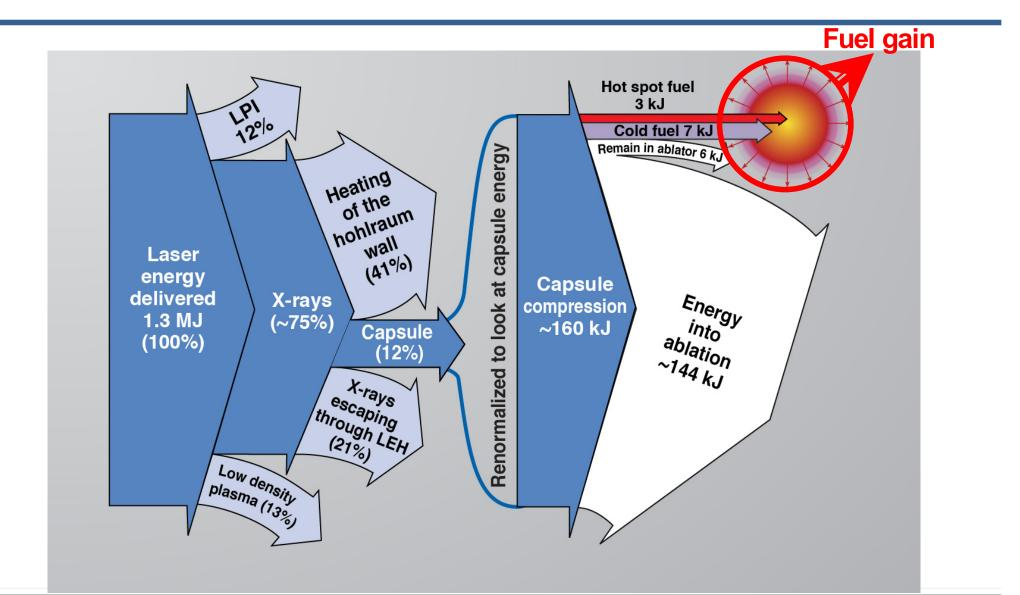






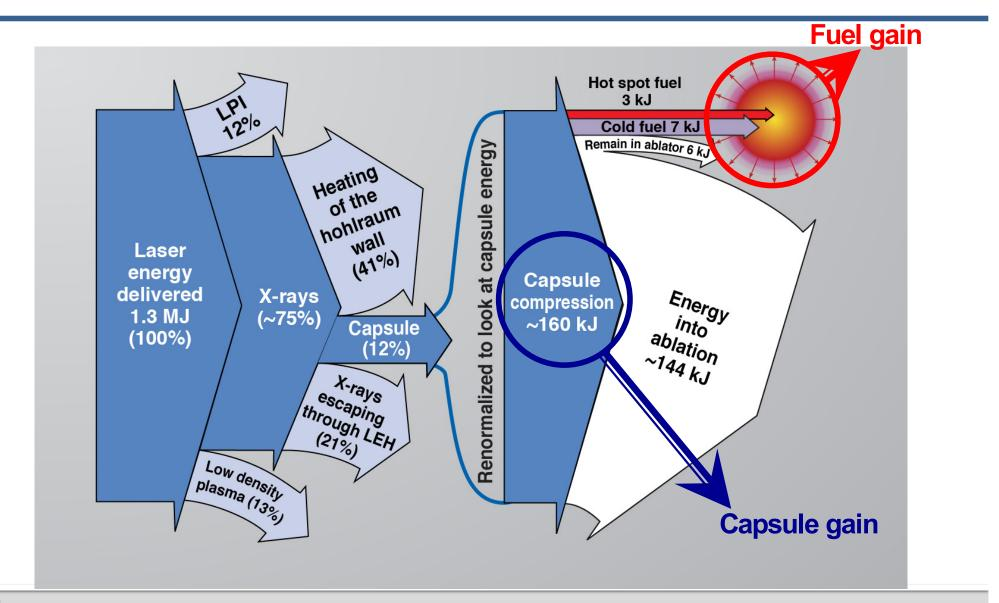






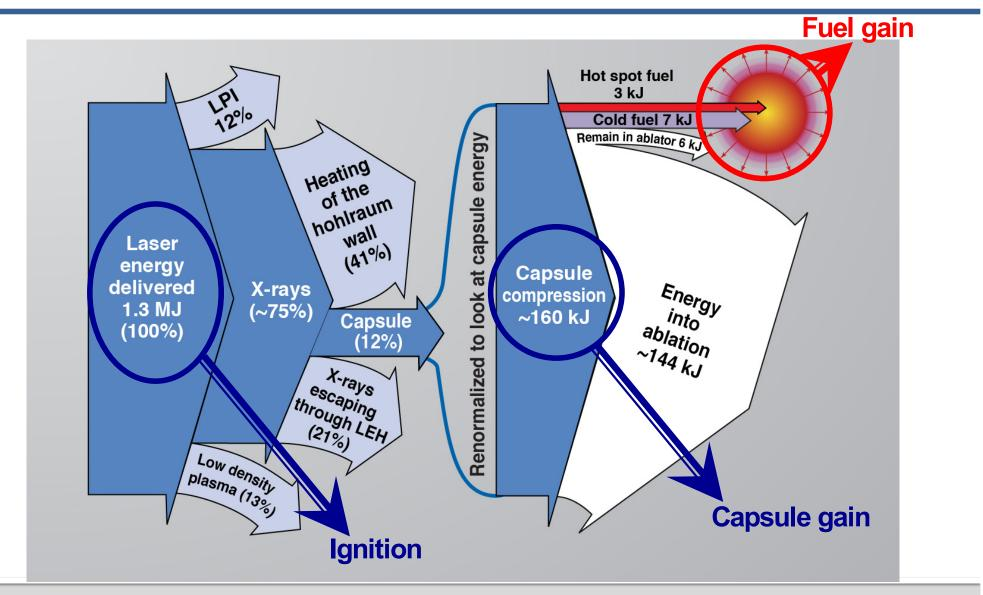








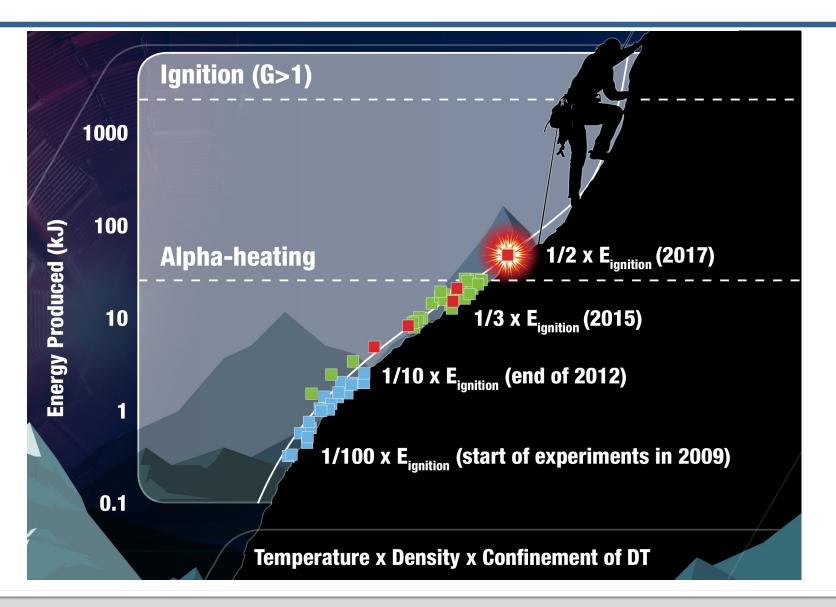








We are making considerable progress toward ignition








Inertial Confinement Fusion is a very challenging, but promising approach to fusion ignition

- Experiments are ongoing in the three main schemes of ICF: Laser Indirect-Drive, Laser Direct-Drive ICF, and Magnetized Liner ICF
- Performance on the NIF so far:
 - ~3X yield from alpha-heating
 - Fuel gain > 2
 - Still need better control of the symmetry of the x-ray drive and engineering features
- If no further improvement were possible, would need roughly ~ 2X energy in the fuel to ignite.
- In ~2012 that number was about ~10X more energy while early experiments were ~100X, so we are making progress.
- Our job is to figure out how to close the rest of the gap!




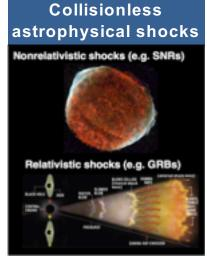




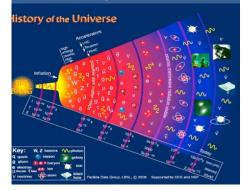
Opportunities at NIF

- The NIF Discovery Science Program supports a wide variety of fundamental science experiments <u>https://lasers.llnl.gov/forusers/nif-user-group</u>
- Summer Scholar Program <u>http://students.llnl.gov</u>
- Jobs <u>http://jobs.llnl.gov</u>





Stellar and Big Bang nucleosynthesis



http://lasers.llnl.gov



Lawrence Livermore National Laboratory

Dr. Tammy Ma ma8@llnl.gov | 1.925.423.8902











Concept for an ICF power plant

